



CLEAN



COOL



**CONVEY** 



VAFIBLAST Safety Air Guns..... pg. 99

Sanitary Flange Line Vac™......pg. 152

G374 Static Eliminators.....

CATALOG

OU REQUESTED THIS CATALOG AND PRICE LIST. PLEASE SEE MAILING LABEL ON BACK COVER.

Stay up to date by visiting our website and take advantage of the information and services we didn't have room to display in this catalog.



The digital home of Intelligent Compressed Air® products for industry



#### Where you can

- Chat live with our problem solving, technical expert Application Engineers
- Watch product videos to learn more about the features and benefits of our engineered products
- Quickly order online with a purchase order or credit card (US & Canada)
- Access product presentation slides you can use to educate others
- Find International Distributors all across the world



#### **Access our Knowledge Base to**

- Download 3D models and CAD drawings in multiple formats to place into your drawings
- Calculate air savings and ROI to see how quickly EXAIR products will pay off
  - Search our Case Study Library & Applications database and become familiar with how our products solve problems
- Use our product FAQ's for quick access to our most common questions
- Learn about our free Efficiency Lab service and use it to determine air and money savings you can achieve when installing EXAIR engineered solutions
- Collect compressed air data and pipe sizing recommendations
- · Find Flow, Force and Heat conversions



#### Visit our PDF library and download

- Electronic files of the entire catalog or individual sections
- Installation and Maintenance Guides on every EXAIR product
- Our current **price list** to have all product prices in one convenient location
- EXAIR's Air Nozzle Blowoff Guide to see the details on our enormous selection of sizes, materials and performance options



#### Follow our blog for 5 new entries a week and learn

- Details and installations of widely varied applications
- The methodology and results of critical mathematical formulas which help determine money savings, air savings, performance benefits and more
- New product releases before they reach our catalog or website
- More about EXAIR, our team and community involvement
- Go to blog.exair.com

### Make social connections

- Watch over 90 videos on EXAIR's YouTube Channel and see product features and benefits, applications, Tips & Tricks, How-to, our team members, or be entertained by Professor Penurious!
- Follow our Company on Twitter @EXAIR or our Application Engineers and learn more about
  promotions, updates on manufacturing, engineering and international industry perspective.

















g+



Connect with us on Facebook at facebook.com/exair or follow us on Google+

Terms and Conditions 4 Efficiency Lab 5 Standards Compliance
EXAIR Optimization  Minimize compressed air use and detect wasteful leaks 6 Steps to Optimization 6 Electronic Flow Control 7  Ogial Flowmeter with wireless capability 10 Digital Flowmeter 12 Digital Sound Level Meter 15 Ultrasonic Leak Detector 16
Air Knives Blowoff, clean, dry and cool with less noise and air consumption Super Air Knife
Air Wipes Blowoff, dry, clean and cool pipe, cable, extruded shapes and hose Super Air Wipes. 36 Super Air Wipes. 40
Air Amplifiers  Vent, exhaust, cool, dry and clean-with one moving parts  Super Air Amplifiers

50	

	les and	

Reduce noise levels and air costs on blowoff operations

Air Nozzles
Air Nozzle Comparison Chart52
Super Air Nozzles
Flat Super Air Nozzles55
Back Blow Air Nozzles57
Safety Air Nozzles
Air Jets
High Force Air Nozzles61
High Force Air Nozzle Comparison Chart61
High Force Flat Super Air Nozzles
High Force Super Air Nozzles61
Super Air Nozzle Clusters65
Stay Set Hoses
Swivel Fittings66
Rlowoff Systems 67

Atomizing Nozzies
All stainless steel construction for durability
1/8 NPT Atomizing Nozzles68
Internal Mix Narrow Angle Round
Atomizing Nozzles
Internal Mix Wide Angle Round
Atomizing Nozzles
ఘ Internal Mix Flat Fan Atomizing Nozzles
🗱 External Mix Narrow Angle Flat Fan
Atomizing Nozzles
Siphon Fed Round Atomizing Nozzles73
🗱 Siphon Fed Flat Fan Atomizing Nozzles74
1/4 NPT Atomizing Nozzles75
Internal Mix Narrow Angle Round
Atomizing Nozzles
Internal Mix Wide Angle Round
Atomizing Nozzles
Internal Mix Flat Fan Atomizing Nozzles
Internal Mix Deflected Flat Fan
Atomizing Nozzles
Atomizing Nozzles
External Mix Round Atomizing Nozzles 79
External Mix Narrow Angle Flat Fan
Atomizing Nozzles
External Mix Wide Angle Flat Fan
Atomizing Nozzles 81

Atomizing Nozzles continued	
Siphon Fed Round Atomizing Nozzles	82
Siphon Fed Flat Fan Atomizing Nozzles	8
1/2 NPT Atomizing Nozzles	84
Internal Mix Narrow Angle Round	
Atomizing Nozzles	84
Internal Mix Wide Angle Round	
Atomizing Nozzles	85
Internal Mix Flat Fan Atomizing Nozzles	8
Internal Mix 360° Hollow Circular	
Atomizing Nozzles	8
External Mix Narrow Angle Flat Fan	
Atomizing Nozzles	88
Siphon Fed Round Atomizing Nozzles	



#### No Drip Atomizing Nozzles

Eliminate drips to conserve valuable liquids and improve product finishes.	
№ 1/8 NPT No Drip Atomizing Nozzles 90	)
№ No Drip Internal Mix Narrow Angle Round Atomizing Nozzles	1
P No Drip Internal Mix Wide Angle Round Atomizing Nozzles9	1
№ No Drip Internal Mix Flat Fan Atomizing Nozzles	2
№ No Drip External Mix Flat Fan Atomizing Nozzles	
No Drip Siphon Fed Round Atomizing Nozzles 94 No Drip Siphon Fed Flat Fan Atomizing Nozzles. 94	
1/4 NPT No Drip Atomizing Nozzles91	ı
No Drip Internal Mix Narrow Angle Round Atomizing Nozzles	
No Drip Internal Mix Wide Angle Round Atomizing Nozzles	1
No Drip Internal Mix Flat Fan Atomizing Nozzles	2
No Drip Internal Mix Deflected Flat Fan Atomizing Nozzles	2
No Drip Internal Mix 360° Hollow Circular Atomizing Nozzles	2
No Drip External Mix Round Atomizing Nozzles	3
No Drip External Mix Narrow Angle Flat Fan Atomizing Nozzle	3
No Drip External Mix Wide Angle Flat Fan Atomizing Nozzle	
No Drip Siphon Fed Round Atomizing Nozzles94 No Drip Siphon Fed Flat Fan Atomizing Nozzles94	
1/2 NPT No Drip Atomizing Nozzles	ı
No Drip Internal Mix Narrow Angle Round Atomizing Nozzles91	1
No Drip Internal Mix Wide Angle Round Atomizing Nozzles91	
No Drip Internal Mix Flat Fan Atomizing Nozzles92 No Drip Internal Mix 360° Hollow Circular	
Atomizing Nozzles	

No Drip Siphon Fed Round Atomizing Nozzles...94 Droplet Size/Spray Angle Information .......95



MANUFACTURING INTELLIGENT COMPRESSED AIR® PRODUCTS SINCE 1983



Safety air guns use engineered air nozzles for high performance

	Chip Shields	.97
	Precision Safety Air Guns	.98
N <b>A</b>	VariBlast Compact Safety Air Guns	.99
	Soft Grip Safety Air Guns	101
	Heavy Duty Safety Air Guns	104
	Back Blow Safety Air Guns	105
	Super Blast Safety Air Guns	106



#### Static Eliminators

shock hazard	
Gen4 Super Ion Air Knife	110
Static Meter	112
☑️🏧 Gen4 Standard Ion Air Knife	116
Gen4 lonizing Bars	118
Gen4 Super Ion Air Wipes	120
Gen4 Ion Air Cannon	122
Gen4 Ion Air Gun	124
Gen4 Ion Air Jet/Gen4 Stay Set Ion Air Jet	126
Gen4 Ionizing Point	
Gen4 Power Supplies	129

#### E-Vac® Vacuum Generators

Vacuums for lifting, clamping, mounting and placement

How to Build an E-Vac System	.131
In-Line	.132
Adjustable	.135
Vacuum Cups	.137



#### Air Operated Conveyors

Convey parts, materials and waste with no moving parts

Line Vac	141
Threaded Line Vac	147
Heavy Duty Line Vac	150
💯 Sanitary Flange Line Vac	152
Light Duty Line Vac	154



#### Industrial Housekeeping

Reliable vacuums for chip removal, liquid transfer and cleaning

Reversible Drum Vac	156
High Lift Reversible Drum Vac	158
Chip Trapper	160
High Lift Chip Trapper	162
Chip Vac	. 164
Heavy Duty Dry Vac	166
Heavy Duty HEPA Vac	168
Vac-u-Gun	170
Deep Hole Vac-u-Gun	172



#### **Vortex Tubes & Spot Cooling |**

old air for industrial spot cooling problem	S
Vortex Tubes	174
Adjustable Spot Cooler	82
Mini Cooler	85



#### **Cold Gun Aircoolant Systems**

Cool machining operations with clean, cold air

#### Cabinet Cooler® Systems

Cool and purge NEMA 12, 4 and 4X electrical

ntroi paneis
How it Works191
Selecting the Right Model191
Special Duty Cabinet Coolers192
Calculating Heat Load194
Cabinet Cooler Sizing Guide195
NEMA 12 Models197
NEMA 4 Models198
NEMA 4X Models199
Cabinet Cooler System Accessories 200

# Mufflers, filters, regulators, valves, swivel

tings and more	
Filters	
Regulators	
Silencing Mufflers203	
Valves, Swivels, Thermostats 205	
Magnetic Bases, Stay Sets, Hoses	
Air Hoses	
Fittings	
Receiver Tank	



Catalog item orders received before 3 pm EDT/ EST are generally shipped from Cincinnati, Ohio on the same day. You can expect delivery within 1-4 days depending on your location.

# Terms and Conditions (U.S. and Canada Only)

Terms: Net 30 days upon credit approval, Visa, MasterCard, Discover and American Express.







#### ICC (International Chamber of Commerce) INCOTERM 2010:

EX WORKS (EXAIR Corporation, 11510 Goldcoast Dr., Cincinnati, Ohio 45249, USA.)

All cataloged products are shipped from stock, via U.P.S. within 24 hours after receipt of order. Delivery Priority shipment is available upon request.

Call 1-800-903-9247 or +1-513-671-3322 Worldwide 8:00 a.m. to 5:00 p.m. ET (Mon. - Fri.) Orderina:

Fax toll free 1-866-329-3924 or +1-513-671-3363 Worldwide

E-mail: orders@exair.com www.exair.com (secure web site)

Remit to address (payments only): **EXAIR Corporation** Location 00766, Cincinnati, Ohio 45264-0766

Sales and use tax, where applicable, are not included.

Technical Assistance: Please call our Application Engineering Department, 1-800-90-EXAIR (1-800-903-9247), or e-mail at techelp@exair.com.

Built to Last WARRANTY Warranty:

5 Year "Built To Last" Warranty against defects in workmanship and materials on all compressed air products\*. Defective products must be returned freight prepaid for repair or replacement at our \*5 Year Warranty applies to compressed air products only A 1 Year Warranty applies to all accessories and electrically option. This warranty applies under conditions of normal use, but does not apply to defects that powered products. result from intentional damage, negligence, unreasonable use, wear or exposure.

**EXAIR's Unconditional Guarantee:** Extends to all U.S. and Canadian customers and includes invoiced U.P.S. Ground Service shipping charges. Products returned after the 30 day guarantee period are subject to a 15% restocking charge. Products must be returned freight prepaid.



**Copyright Restrictions:** 

The content of the EXAIR Catalog, including all photos, graphics, drawings and arrangements are proprietary to EXAIR Corporation and are protected by the United States and international copyright and trademark laws. You are authorized to use the contents of the EXAIR Catalog for personal use or as it relates to your role as a current or prospective customer of EXAIR. The contents of this catalog may not be copied or modified for any type of publication or distribution without the prior written consent of EXAIR Corporation. The content of the EXAIR Catalog is the intellectual property solely of the EXAIR Corporation with no rights transferred to other parties. No part of this catalog may be reproduced for any commercial purposes without the express authorization in writing by the EXAIR Corporation.

Trademarks:



Cincinnati, Ohio 45249-1621 Phone Number: (513) 671-3322 Fax Number: (513) 671-3363 E-mail: techelp@exair.com Web Site: www.exair.com

"EXAIR.com", "EXAIR", "Cabinet Cooler", "E-Vac", "Intelligent Compressed Air", and "Compressed Air Intelligence" are registered trademarks of the EXAIR Corporation. The EXAIR logo, product names, designs and descriptive phrases are trademarked by EXAIR Corporation. These trademarks may not be used without prior written permission of the EXAIR Corporation.

EXAIR Logger, VariBlast, Gen4, EFC, Digital Flowmeter, Digital Sound Level Meter, High Power Cold Gun, Super Air Knife, Standard Air Knife, Full-Flow Air Knife, Air Cannon, Super Air Amplifier, Adjustable Air Amplifier, Super Air Nozzle, Micro Air Nozzle, High Power Safety Air Nozzle, Stay Set Hose, Super Blast Safety Air Gun, Super Air Wipe, Standard Air Wipe, Super Ion Air Knife, Standard Ion Air Knife, Super Ion Air Wipe, Ion Air Cannon, Ion Air Gun, Ion Air Jet, Ionizing Point, Stay Set Ion Air Jet, Line Vac, Chip Vac, Heavy Duty Dry Vac, Heavy Duty HEPA Vac, Reversible Drum Vac, High Lift Reversible Drum Vac, Chip Trapper, High Lift Chip Trapper, Vac-u-Gun, Deep Hole Vac-u-Gun, Air Disk, Air Stik, Mini Cooler, Cold Gun Aircoolant System, and ETC are trademarks of EXAIR Corporation.



Intelligent Compressed Air® products are identified throughout this catalog that can help your plant save tens of thousands of dollars over the course of a single year. The Best Practices for Compressed Air Systems manual published by the Compressed

Air Challenge\* recommends products like the Super Air Knife", Super Air Amplifier", and the family of Super Air Nozzles™ for energy conservation. Many of the products shown offer unique ways to solve common industrial problems using compressed air. Compressed Air Challenge is a registered trademark of Compressed Air Challenge, Inc.



EXAIR has partnered with Energy Star, a voluntary program of the U.S. Department of Energy and the Environmental Protection Agency. Energy Star offers energy efficient solutions to help save money while protecting the environment for future generations. EXAIR has implemented improved energy management practices and technologies throughout our facility, including energy efficient lighting, HVAC systems, and electronic thermostats. EXAIR's participation in this program underscores our commitment to conserving energy.

EXAIR products are subject to ongoing development. Specifications are subject to change without notice. Some products in this catalog are covered by U.S. Patent #5402938, #8153001, #8268179, and #9156045, and others may be U.S. Patent Pending. Copyright @2017 EXAIR Corporation. All Rights Reserved.











Compressed Air® products vs Your current installation

How does the Efficiency Lab work?

Our Efficiency Lab service begins with receiving a sample of the product(s) you currently use for your application. One of our qualified Application Engineers will use calibrated testing equipment to compare the performance of your existing product(s) to an EXAIR engineered solution. These tests will determine air consumption, noise levels and force. The test results will then be published in a comprehensive report, which includes a cost savings analysis, and be provided to you. For most applications, EXAIR products can help you improve application efficiency AND typically pay for themselves in a matter of weeks.

#### How can I get a product tested for free?

To participate in our FREE Efficiency Lab please contact one of our Application Engineers and get the details about sending us your product(s).

You may reach an Application Engineer by phone at (800) 903-9247 or (513) 671-3322. You can send an email to lab@exair.com or visit our website and take advantage of our live help at www.exair.com.

EXAIR's FREE Efficiency Lab service determines how much air and dollar savings you will achieve by installing one of our Intelligent Compressed Air products.

# Unable to send your product to EXAIR's Efficiency Lab?

If it is not possible to send us your product, we have a one page Product Efficiency Survey on our website (www.exair.com/labdoc.htm) where you can provide us the details about a current inefficient compressed air application. Fill in the information and click submit. You will hear from one of our Application Engineers within 3 business days.

## Okay, so what is the fine print?

This service is available to all customers in the U.S. and Canada only. Some restrictions may apply.

## What about confidentiality?

Yes, EXAIR will keep the results of our Efficiency Lab test and report confidential unless given permission to share that information with others.

Products must be shipped to EXAIR freight prepaid. EXAIR will pay the return shipping via UPS ground.







## E-Vac® Vacuum Generators

# Vacuums for lifting, clamping, mounting and placement!

#### What Is The E-Vac?

EXAIR's compressed air powered E-Vac single stage vacuum generators are the low cost way to create a vacuum for:

 Pick and place Chucking Vacuum forming

Clamping

Alianment

Lifting

Surface mounting

E-Vac compressed air powered vacuum pumps provide instantaneous response and are most commonly used for pick and place operations. They are available in a variety of sizes and flows for a wide range of applications.



# Watch the video! www.exair.com/evacvideo.htm

## Why The E-Vac?

The E-Vac vacuum generators have been engineered for high efficiency to minimize air consumption. These single stage, all aluminum units provide consistent, steady vacuum, unlike mechanical vacuum pumps. Dust and small particulates easily pass through the vacuum generator and they have no moving parts, making them maintenance free.

EXAIR's E-Vac Vacuum Generator is available in 2 styles:

#### **In-Line E-Vac Vacuum Generator**

These single stage, cylindrical units are compact and easy to mount at the point of use. They can be held in place by threading them directly onto a compressed air line or with the use of a mounting clip. There are 7 models available for use with porous materials, like cardboard, with vacuum levels up to 21" Hg (71 kPa) and vacuum flows up to 18.5 SCFM (524 SLPM). There are 7 models available for use with non-porous materials such as glass, with vacuum levels up to 27" Hg (91 kPa) with vacuum flows up to 15.8 SCFM (447 SLPM).



In-I ine F-Vac

Adjustable E-Vac

#### Adjustable E-Vac Vacuum Generator

This series of vacuum generators permits easy adjustment by simply loosening the locknut and turning the exhaust to increase or decrease the level of vacuum and vacuum flow. This style is also an excellent choice where large particulate may be present and passed through the vacuum system. There are 4 models with adjustable vacuum up to 25" Hg (85 kPa) and vacuum flow up to 81 SCFM (2,294 SLPM).

#### **Applications**

- · Pick and place parts and equipment
- · Bag/package opening
- Label placement
- Vacuum forming
- · Mold evacuation
- Vacuum filling
- Leak testing
- · Evacuate containers

- · Clamping and chucking
- · Paper alignment and feed in printing equipment
- · Vacuum packaging
- Surface mounting
- Vacuum press for wood veneers and laminates
- · Carton forming
- · Robotic tooling
- · Vacuum liquids for testing

#### **Advantages**

- · Compact, portable
- Single stage design eliminates fluctuations in vacuum
- Ouiet
- Instantaneous vacuum
- · Easy to mount at point of use
- · Lightweight, rugged
- No moving parts no maintenance
- 18 models
- Fast response increases cycle time
- Durable 6061
- aluminum construction
- Safe operation no electricity











#### **How to Build An E-Vac System:**

- 1. Select the E-Vac type.
  - A. Determine if the part to be lifted is porous or non-porous (page 132 and 133).
  - B. Select a style In-Line Low Vacuum, In-Line High Vacuum, or Adjustable (pages 132, 133 and 135). The E-Vac type determines max. vacuum available for lifting the part and vacuum cup selection.

Porous low vacuum generators max. vacuum = 21" Hg (71 kPa)

Non-porous high vacuum generators max. vacuum = 27" Hg (91 kPa)

Adjustable E-Vac vacuum generators max. vacuum = 25" Hg (85 kPa)

Need Help Selecting the Correct E-Vac?

Our Application Engineers can assist you in determining the correct
model E-Vac and vacuum cups (if required). Call 1-800-903-9247 or
visit www.exair.com/appassist.htm

- 2. Determine the weight of the part.
- 3. Multiply the weight by the vacuum cup safety factor (see page 137) for the total vacuum cup capacity needed.
- 4. Determine the number of vacuum cups needed by considering the following:
  - A. How many cups are needed to distribute the weight for stable lifting and placement?
  - B. What is the weight that each vacuum cup can lift based on maximum vacuum available (E-Vac type)?
  - C. Select vacuum cups from chart on page 137 based on max. vacuum available (E-Vac type) and holding weight/cup.
- 5. To choose an E-Vac model number, consider the entire vacuum system from the E-Vac to the part.
  - A. Number of vacuum cups per E-Vac.
  - B. Length and size of vacuum tubing.
  - C. Vacuum cup size and type.
- The volume of air to evacuate from your vacuum system and the vacuum flow of the E-Vac you've selected (pages 132, 133 and 136) will determine the time it takes from E-Vac activation to vacuum cup holding the part. As the vacuum level in the system increases, the volume of evacuating air decreases.
- A lower volume of air in the vacuum system and/or a higher capacity (SCFM/SLPM) E-Vac will give faster pick-up times.
- An exact pick-up time cannot be calculated.
- If the E-Vac vacuum generator doesn't meet your needs, return it for a different model, with no restocking charge (U.S. and Canada only).

#### Here is an example using the steps outlined above:

A sheet of material measures 3' x 3' (.91m x .91m) and weighs 25 lbs (11.3kg). Each sheet is in a stack and will be placed on a conveyor.

#### If it is porous like wood and positioned vertically:

- 1. Choose a porous, low vacuum In-Line E-Vac. The maximum vacuum is 21" Hg (71 kPa).
- 2. The weight is 25 lbs (11.3kg).
- 3. Since the part is picked-up and hung on an overhead conveyor vertically, the safety factor is 4. The vacuum cup capacity needed is 4 x 25 = 100 lbs (45.4kg).
- 4. Four vacuum cups will be used for stability when lifting the sheet. Each cup will need at least a 25 lb (11.3kg) capacity. In the table on page 123, at 21"Hg (71 kPa), the Model 900755 Vacuum Cup will hold up to 25.3 lbs (11.5kg).
- 5. There are 4 small round vacuum cups that are positioned close to one another. The vacuum system has a small to medium volume and pick-up and release time is not critical. To reduce the sound level, use the straight through muffler.
- Order: (1) Model 800008M In-Line E-Vac
  - (4) Model 900755 Vacuum Cups

See Page 139 for other accessories.

#### If it is non-porous like glass and positioned horizontally:

- 1. Choose a non-porous, high vacuum In-Line E-Vac. The maximum vacuum is 27° Hg (91 kPa).
- 2. The weight is 25 lbs (11.3kg).
- 3. Since the part is picked-up and placed on a belt conveyor horizontally, the safety factor is 2. The vacuum cup capacity needed is  $2 \times 25 = 50$  lbs (22.7kg).
- 4. Four vacuum cups will be used for stability when lifting the sheet. Each cup will need at least a 12.5 lb (5.7kg) capacity. In the table on page 123, at 27" Hg (91 kPa), the Model 900754 Vacuum Cup will hold up to 20.8 lbs (9.4kg).
- 5. There are 4 small round vacuum cups that are positioned close to one another. The vacuum system has a small to medium volume and pick-up and release time is not critical. To reduce the sound level, use the straight through muffler.

Order: (1) Model 810006M In-Line E-Vac

(4) Model 900754 Vacuum Cups

See Page 139 for other accessories.

The Model 840008M Adjustable E-Vac can be substituted for picking up the wood or the glass since the vacuum level and vacuum flow is easily adjusted to suit the porous or non-porous application. The Adjustable E-Vac is especially useful for loads that vary.



#### **Low Vacuum Generators For Porous Applications**

Low vacuum units up to 21" Hg (71 kPa) with vacuum flows up to 18.5 SCFM (524 SLPM) are typically used for porous materials such as cardboard and delicate materials. The low level vacuum prevents any warping, marring, dimpling or disfiguring of the surface due to excessive vacuum. This style generates more vacuum flow to overcome porosity and leakage. There are 7 In-Line models that vary by flow and vacuum level.

Choose the E-Vac by the SCFM (SLPM) flow that best suits the performance needed for your application (see Performance Table below).

E-Vac Kits give you the ability to experiment with an assortment of vacuum cups. Kits include a muffler, an assortment of (4) pairs of vacuum cups (closely matched to the performance of that E-Vac), (2) straight, (2) elbow and (1) tee vacuum fittings, 10' (3m) of vacuum tubing and a mounting clip.

E-Vac Deluxe Kits include the same items as the standard kit with the addition of an automatic drain filter separator for the compressed air supply and pressure regulator (with coupler).



In-Line E-Vac Vacuum Generators for porous applications.



Create your own vacuum system!

In-Line E-Vac with Straight Through Muffler, push-in connectors, vacuum tubing and a round vacuum cup (shown).

In-Line E-Vac Low Vacuum Generators For Porous Applications	Model 1.5 SCFM 43 SLPM	Model 2.1 SCFM 60 SLPM	Model 3.1 SCFM 88 SLPM	Model 5.4 SCFM 153 SLPM	Model 8.4 SCFM 238 SLPM	Model 12.6 SCFM 357 SLPM	Model 16.8 SCFM 476 SLPM
In-Line E-Vac Only	800001	800002	800003	800005	800008	800013	800017
In-Line E-Vac with Straight Through Muffler	800001M	800002M	800003M	800005M	800008M	800013M	800017M
In-Line E-Vac Kit with Straight Through Muffler	801001M	801002M	801003M	801005M	801008M	801013M	801017M
In-Line E-Vac Deluxe Kit with Straight Through Muffler	802001M	802002M	802003M	802005M	802008M	802013M	802017M

Note: Replace 'M' with 'H' for Standard Muffler

			In-Li	ow Vacuu	m G	enei	ator	Perf	form	ance	e (Po	rous	;)										
	Air Cons	umption	Sou	ınd Level in	dBA				Vacu	um F	low (	SCFN	И/SLF	PM) v	s. Va	cuun	Lev	el ("H	g/kF	Pa)			
In-Line E-Vac Model	SCFM@	80 PSIG 5.5 BAR	No Muffler	Standard Muffler	Straight Through Muffler	,	0	3/	10	6/	20	9/	31	12	/41	15	/51	18,	/61	21,	/71	M V	ax ac
800001	1.5	42.5	80	72	60	1.52	43.0	1.41	39.9	1.25	35.4	1.10	31.1	0.95	26.9	0.85	24.1	0.56	15.9	0.00	0.0	21	71
800002	2.1	59.5	80	72	63	2.22	62.9	2.05	58.0	1.91	54.1	1.77	50.1	1.45	41.1	0.95	26.9	0.56	15.9	0.00	0.0	21	71
800003	3.1	87.8	89	74	70	3.75	106.2	3.52	99.7	3.15	89.2	2.75	77.9	2.15	60.9	1.20	34.0	0.56	15.9	0.00	0.0	21	71
800005	5.4	152.9	92	83	66	5.59	158.3	5.23	148.1	4.51	127.7	3.75	106.2	3.34	94.6	2.51	71.1	1.25	35.4	0.00	0.0	21	71
800008	8.4	237.9	97	88	74	7.70	218.0	6.95	196.8	6.30	178.4	5.30	150.1	4.23	119.8	3.15	89.2	1.31	37.1	0.00	0.0	21	71
800013	12.6	356.8	99	91	78	15.50	438.9	14.50	410.6	13.15	372.4	11.35	321.4	8.70	246.3	4.03	114.1	0.00	0.0	0.00	0.0	18	61
800017	16.8	475.7	101	91	81	18.50	523.8	17.20	487.0	14.70	416.2	12.40	351.1	9.80	277.5	5.00	141.6	0.00	0.0	0.00	0.0	18	61







#### **High Vacuum Generators For Non-Porous Applications**

High vacuum units up to 27" Hg (91 kPa) with vacuum flows up to 15.8 SCFM (447 SLPM) are typically used for non-porous materials such as glass, steel sheet, and plastic. There are 7 In-Line models that vary by flow and vacuum level.

Choose the E-Vac by the SCFM (SLPM) flow that best suits the performance needed for your application (see Performance Table below).

**E-Vac Kits** give you the ability to experiment with an assortment of vacuum cups. Kits include a muffler, an assortment of (4) pairs of vacuum cups (closely matched to the performance of that E-Vac), (2) straight, (2) elbow and (1) tee vacuum fittings, 10' (3m) of vacuum tubing and a mounting clip.

**E-Vac Deluxe Kits** include the same items as the standard kit with the addition of an automatic drain filter separator for the compressed air supply and pressure regulator (with coupler).

EXAIR E-Vacs are available in other materials upon request. Contact an application engineer for an alternate material quote.



In-Line E-Vac Vacuum Generators for non-porous applications.



The In-Line E-Vac with Standard Muffler (shown above) is also available with your choice of accessories that can be found on page 139.

In-Line E-Vac High-Vacuum Generators For Non-Porous Applications	Model 2.3 SCFM 65 SLPM	Model 3.3 SCFM 93 SLPM	Model 6.2 SCFM 176 SLPM	Model 8.4 SCFM 238 SLPM	Model 13.2 SCFM 374 SLPM	Model 23.1 SCFM 654 SLPM	Model 30.8 SCFM 872 SLPM
In-Line E-Vac Only	810002	810003	810006	810008	810013	810023	810031
In-Line E-Vac with Straight Through Muffler	810002M	810003M	810006M	810008M	810013M	810023M	810031M
In-Line E-Vac Kit with Straight Through Muffler	811002M	811003M	811006M	811008M	811013M	811023M	811031M
In-Line E-Vac Deluxe Kit with Straight Through Muffler	812002M	812003M	812006M	812008M	812013M	812023M	812031M

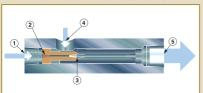
Note: Replace 'M' with 'H' for Standard Muffler

				In	-Line E-\	Vac I	High	Vac	uum	ı Ge	nera	tor F	Perf	orma	ance	(No	n-Po	rou	s)								
In-Line		ir	Sour	nd Level i	n dBA						Vacu	um I	Flow	(SCF	M/SL	.PM)	vs. V	acuu	m Le	evel (	"Hg/	kPa)	,				
E-Vac	SCFM@	mption 80 PSIG 5.5 BAR	No Muffler	Standard Muffler	Straight Through Muffler	(	)	3/	10	6/	20	9/	31	12	/41	15,	/51	18,	61	21,	/71	24	/81	27/	91	Max	Vac
810002	2.3	65.1	86	81	70	1.22	34.5	1.16	33.0	1.00	28.3	0.90	25.5	0.87	24.6	0.74	21.0	0.56	16.0	0.46	13.0	0.20	5.7	0.00	0.0	27	91
810003	3.3	93.4	87	82	73	1.73	49.0	1.59	45.0	1.48	41.9	1.24	35.1	1.09	30.9	1.02	28.9	0.78	22.1	0.67	19.0	0.49	13.9	0.00	0.0	27	91
810006	6.2	175.6	91	82	77	2.75	78.0	2.65	75.0	2.26	64.0	2.05	58.0	1.87	53.0	1.59	45.0	1.13	32.0	0.92	26.0	0.77	21.7	0.00	0.0	27	91
810008	8.4	237.9	97	90	78	4.40	124.6	4.10	116.1	3.75	106.2	3.15	89.2	2.75	77.9	2.39	67.7	1.75	49.6	1.27	36.0	0.99	28.0	0.00	0.0	27	91
810013	13.2	373.8	100	92	83	6.85	194.0	6.50	184.1	5.81	164.5	4.89	138.5	4.12	116.7	3.51	99.4	2.61	73.9	1.92	54.4	1.31	37.1	0.00	0.0	27	91
810023	23.1	654.1	102	92	84	11.95	338.4	11.80	334.1	10.45	295.9	9.02	255.4	8.10	229.4	6.52	184.6	4.54	128.6	3.65	103.4	2.67	75.6	0.00	0.0	27	91
810031	30.8	872.1	105	92	87	15.75	446.0	15.25	431.8	12.67	358.8	11.12	314.9	10.25	290.2	7.97	225.7	5.98	169.3	5.04	142.7	3.41	96.6	0.00	0.0	27	91

#### In-Line E-Vacs

EXAIR manufactures two versions of the In-Line E-Vac -Low Vacuum and High Vacuum. The application will dictate which type of vacuum is most suitable. The dimensions and performance for each model are shown.

#### How The In-Line E-Vac Works



Compressed air flows through the inlet (1), then through a single directed nozzle (2). As the airstream exhausts, it expands and increases in velocity prior to passing through the venturi (3). A vacuum inlet tangential to the primary airflow (4) is located at the suction point between the orifice and the venturi. The airflow that is drawn through the vacuum inlet mixes with the primary airstream, then exhausts on the opposite end (5).

#### **Need Help Selecting the Correct E-Vac?**

Not sure how much vacuum is required for your application? Our Application Engineers can assist you in determining the correct model E-Vac and vacuum cups (if required). Call 1-800-903-9247 or visit www.exair.com/appassist.htm

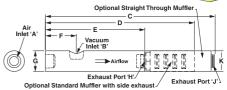




The In-Line E-Vac (porous version) is used to lift the plywood lid of a crate in a receiving department.

#### In-Line E-Vac Dimensions





		In-Line	Vacu	ıum Gene	rator Dim	ensions					
Model	Air Inlet A	Vacuum Inlet B		с	D	E	F	G	н	J	К
800001, 800002, 800003, 810002, 810003, 810006	1/8 NPT	1/8 NPT	in mm	N/A N/A	N/A N/A	3.00 76	0.88	0.75 19	1/4 NPT	N/A N/A	N/A N/A
800001H, 800002H, 800003H, 810002H, 810003H, 810006H	1/8 NPT	1/8 NPT	in	N/A	5.00	3.00	0.88	0.75	1/4 NPT	N/A	0.81
800001M, 800002M, 800003M, 810002M,	1/8 NPT	1/8 NPT	in	N/A 5.25	127 N/A	76 3.00	22 0.88	19 0.75	1/4 NPT	N/A 1/4 NPS	21 0.75
810003M, 810006M 800005, 800008, 810008, 810013	1/4 NPT	3/8 NPT	mm in	133 N/A	N/A N/A	76 4.50	22 1.50	1.00	3/8 NPT	1/4 NPS N/A	19 N/A
800005H, 800008H, 810008H, 810013H	1/4 NPT	3/8 NPT	mm in	N/A N/A	N/A 7.50	114 4.50	38 1.50	25 1.00	3/8 NPT	N/A N/A	N/A 1.25
800005M, 800008M, 810008M, 810013M	1/4 NPT	3/8 NPT	mm in	N/A 7.75	191 N/A	114 4.50	38 1.50	1.00	3/8 NPT	N/A 3/8 NPS	32 1.00
		0,0111	mm in	197 N/A	N/A N/A	114 6.00	38 1.88	25 1.25	-,	3/8 NPS N/A	25 N/A
800013, 800017, 810023, 810031	1/2 NPT	1/2 NPT	mm in	N/A N/A	N/A 9.00	152 6.00	48 1.88	32 1.25	1/2 NPT	N/A N/A	N/A 1.25
800013H, 800017H, 810023H, 810031H	1/2 NPT	1/2 NPT	mm	N/A	229	152	48	32	1/2 NPT	N/A	32
800013M, 800017M, 810023M, 810031M	1/2 NPT	1/2 NPT	in mm	10.25 260	N/A N/A	6.00 152	1.88 48	1.25 32	1/2 NPT	1/2 NPS 1/2 NPS	1.25 32







#### **Adjustable E-Vac® Vacuum Generators**

A simple turn can increase or decrease vacuum and flow!

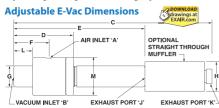
#### What Is The Adjustable E-Vac?

EXAIR's Adjustable E-Vac is a series of low cost, compressed air powered vacuum generators where the vacuum and flow rates can be easily adjusted to suit the application requirements. These vacuum pumps are ideal for a wide variety of pick and place, box opening, clamping, lifting, chucking, and surface mounting applications. They are maintenance free and have no moving parts to wear out.

#### Why The Adjustable E-Vac?

Engineered for high efficiency, the Adjustable E-Vac minimizes compressed air use by allowing it to be tuned to the application. With a simple turn of the unit, the vacuum and flow levels can be changed to overcome porosity and increase or decrease the lifting power. The straight-through, single stage aluminum construction requires no vacuum filter and simply passes contaminants from dirty environments through the unit so there is no clogging or loss of suction.

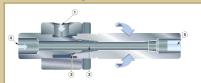
Adjustable E-Vac is available in 4 sizes that have adjustable vacuum rates up to 25" Hg (85 kPa) and flow rates up to 81 SCFM (2,294 SLPM). Kit configurations that include vacuum cups, fittings, tubing and a mounting clip are available.





The vacuum level of the Adjustable E-Vac can quickly be changed from lifting lightweight pavers to heavy cement blocks.

#### **How The Adjustable E-Vac Works**



Compressed air flows through the inlet (1), then through an adjustable annular nozzle (2). As the airstream enters the vacuum flow, it expands and increases in velocity (3). A vacuum flow is induced, creating suction (4). The airflow that is drawn through the vacuum inlet mixes with the primary airstream, then exhausts on the opposite end (5).

					Adjustal	ble Vacu	um Gen	erator Di	imensio	ns			
Model	Air Inlet A	Vacuum Inlet B		c	D	E	F	G	н	L	М	Exhaust Port J	Exhaust Port K
840008	1/8 NPT	1/4 NPT	in	N/A	2.00	4.38	1.19	0.72	N/A	0.63	1.31	1/4 NPT	N/A
840008	1/6 INP I	1/4 INP I	mm	N/A	51	111	30	18	N/A	16	33	1/4 INF I	IN/A
840008M	1/8 NPT	1/4 NPT	in	6.63	2.00	4.38	1.19	0.72	0.75	0.63	1.31	1/4 NPT	1/4 NPS
040000IVI	1/6 INP I	1/4 INP I	mm	168	51	111	30	18	19	16	33	1/4 INF I	1/4 NP3
840015	3/8 NPT	1/2 NPT	in	N/A	2.38	5.44	1.31	0.97	N/A	0.63	1.56	1/2 NPT	N/A
840013	3/0 INF I	1/2 INF 1	mm	N/A	60	138	33	25	N/A	16	40	1/2 INF 1	IN/A
840015M	3/8 NPT	1/2 NPT	in	9.69	2.38	5.44	1.31	0.97	1.25	0.63	1.56	1/2 NPT	1/2 NPS
840013W	3/6 INP I	1/2 INP1	mm	246	60	138	33	25	32	16	40	1/2 INP 1	1/2 INP3
840030	3/8 NPT	1/2 NPT	in	N/A	2.50	6.19	1.44	1.22	N/A	0.75	1.94	3/4 NPT	N/A
840030	3/0 INF I	1/2 INF I	mm	N/A	64	157	37	31	N/A	19	49	3/4 INF I	IN/A
840030M	3/8 NPT	1/2 NPT	in	13.63	2.50	6.19	1.44	1.22	2.00	0.75	1.94	3/4 NPT	3/4 NPS
040030W	3/0 INF I	1/2 INF 1	mm	346	64	157	37	31	51	19	49	3/4 INF I	3/4 INF 3
840060	1/2 NPT	3/4 NPT	in	N/A	2.75	6.50	1.56	1.47	N/A	0.75	2.19	1 NPT	N/A
040000	1/2 INF I	3/ <del></del> INF I	mm	N/A	70	165	40	37	N/A	19	56	1 1451	14//
840060M	1/2 NPT	3/4 NPT	in	13.94	2.75	6.50	1.56	1.47	2.00	0.75	2.19	1 NPT	1 NPS
840000W	1/2 INF 1	3/4 INF I	mm	354	70	165	40	37	51	19	56	TINET	LINES

#### **Adjustable E-Vac Vacuum Generators**

Choose the Adjustable E-Vac by the SCFM (SLPM) flow that best suits the performance needed for your application (see Performance Table below).

Adjustable E-Vac Kits give you the ability to experiment with an assortment of vacuum cups. E-Vac Kits include a muffler, an assortment of (4) pairs of vacuum cups (closely matched to the performance of that E-Vac), (2) straight, (2) elbow and (1) tee vacuum fittings, 10' (3m) of vacuum tubing and a mounting clip.

**Adjustable E-Vac Deluxe Kits** include the same items as the standard kit with the addition of an automatic drain filter separator for the compressed air supply and pressure regulator (with coupler).



Adjustable E-Vac Vacuum Generators have vacuum levels up to 25" Hg (85 kPa) that can be used with porous and non-porous materials.

#### **Adjustable E-Vac Performance**

The amount of vacuum created varies with the porosity of the load being picked up. Units come from the factory set to 15" Hg (51 kPa). A maximum of 25" Hg (85 kPa) can be achieved on a solid, non-porous surface, but will require increasing the air consumption and vacuum flow.

Adjustable E-Vac	Model 8.2 SCFM 232 SLPM	Model 15.4 SCFM 436 SLPM	Model 26.4 SCFM 748 SLPM	Model 62.7 SCFM 1,775 SLPM
Adjustable E-Vac Only	840008	840015	840030	840060
Adjustable E-Vac with Straight Through Muffler	840008M	840015M	840030M	840060M
Adjustable E-Vac Kit with Straight Through Muffler	841008M	841015M	841030M	841060M
Adjustable E-Vac Deluxe Kit with Straight Through Muffler	842008M	842015M	842030M	842060M

					Adjust	able Va	cuum Ge	enerato	Perfori	nance (	15" Hg/	51 kPa)					
		Air Cons	umption	Sound L	evel in dBA	Vacuum Flow (SCFM/SLPM) vs. Vacuum Level ("Hg/kPa) (Set to 15" Hg/51 kPa)											
Model		SCFM @ 80 PSIG SLPM @ 5.5 BAR		No Muffler	Straight Through Muffler	0		3/	10	6/	20	9/	31	12	/41	15,	/51
84	40008	8.2	232.2	89	77	5.80	164.2	4.68	132.6	3.71	105.0	2.59	73.4	1.53	43.2	0.0	0.0
84	40015	15.4	436.1	95	77	18.70	529.5	16.00	453.1	12.02	340.3	7.75	219.4	4.05	114.7	0.0	0.0
84	40030	26.4	747.5	99	74	36.70	1039.2	32.00	906.1	25.63	725.8	17.68	500.5	7.69	217.8	0.0	0.0
84	40060	62.7	1775.4	107	85	81.00	2293.6	67.00	1897.2	56.33	1595.1	29.00	821.2	11.13	315.3	0.0	0.0

						stabl	e Vac	uum	Gene	rator	Perf	orma	nce (	25" F	lg/ 85	kPa								
Air Consumption Sound Level in dBA Vacuum Flow (SCFM/SLPM) vs. Vacuum Level					Leve	l ("Hg	/kPa)	(Set t	o 25"	Hg/85	kPa)													
Model	SCFM @ SLPM @	80 PSIG	No Muffler	Straight Through Muffler		)	3/	10	6/	20	9/	31	12	/41	15/	/51	18	/61	21	/71	24	/81	25	/85
840008	12.2	345.5	104	89	5.80	164.2	5.58	157.9	5.18	146.5	4.80	135.9	4.33	122.5	3.83	108.3	2.94	83.2	1.93	54.5	0.37	10.5	0.0	0.0
840015	25.9	733.4	107	89	18.00	509.7	16.53	467.9	15.70	444.6	14.18	401.4	12.13	343.3	8.98	254.1	5.65	160.0	2.69	76.1	0.55	15.6	0.0	0.0
840030	44.8	1268.6	107	82	32.00	906.1	29.00	821.2	26.83	759.8	24.12	682.9	20.92	592.3	14.63	414.1	9.90	280.3	6.13	173.7	1.19	33.8	0.0	0.0
840060	105.2	2978.8	114	92	70.00	1982.1	66.33	1878.3	62.33	1765.0	55.50	1571.5	45.00	1274.2	30.67	868.4	18.37	520.1	8.38	237.4	2.10	59.5	0.0	0.0



Compressed air use is minimized by selecting the exact vacuum level required to lift the heavy, porous cardboard cartons.



A series of bellows cups lift one plastic part at a time off of a pallet.









#### **Choosing A Suitable Vacuum Cup**

Round Cups are best suited to smooth, flat surfaces. They will grip



and release quickly. These cups hold their shape with extended

use and grip well to vertical surfaces. Round cups with cleats are better at lifting heavy loads. Cups without cleats can be used for light lifting.

Oval Cups provide the most vacuum due to the larger surface area.



They provide more vacuum power than round cups and

are suited to lifting heavy loads. They are designed to handle flat rigid sheet materials like wood, glass, cardboard boxes and composites.



Bellows Cups are best suited to

textured, uneven surfaces. The folds, called convolutions, provide a collapsible area that

allows the cup to quickly compress when it touches the flat surface. The attach and release time is greater due to the significant volume of the cup.

#### **Vacuum Cup Safety Factor**

A safety factor of 2 is recommended when the vacuum cup is positioned horizontally.

A safety factor of 4 is recommended when the vacuum cup is positioned vertically.

Some companies or local codes may require a specific safety factor.

#### **Using The Tables Below**

Determine the weight of the part to be lifted. Multiply it by the safety factor of (2) when the cup will be positioned horizontally, or by (4) when positioned vertically.

Using the table below, look through the numbers highlighted in orange I for the weight capacity per vacuum cup. Use enough vacuum cups to distribute the weight evenly for stable lifting and placement. The model number(s) for the vacuum cup(s) that can handle that weight are can be found on page 138.

To the left of the vacuum cup weight you've selected (in that same row) is the vacuum level highlighted in green that is needed. Performance data for the In-Line E-Vacs designed for specific vacuum levels can be found on pages 132-133. For loads that vary, Adjustable E-Vacs are the best choice (performance shown on page 136).

	Weight in lbs that a vacuum cup can hold at a given vacuum												
	um Cup odels	900762 900766	900752 900767	900763	900764	900753 900768	900754 900769	900765	900755 900770	900756 900757 900758 900771	900759	900760	900761
	of cup in²	0.4	0.8	1.0	1.5	1.8	3.1	4.4	4.9	8.3	14.2	19.6	28.3
	5	0.5	1.0	1.2	1.8	2.2	3.9	5.3	6.0	10.2	17.4	24.1	34.7
F.	10	1.0	1.9	2.5	3.7	4.3	7.7	10.7	12.1	20.4	34.8	48.2	69.4
	15	1.5	2.9	3.7	5.5	6.5	11.6	16.0	18.1	30.6	52.3	72.3	104.2
Vacuum	20	2.1	3.9	4.9	7.4	8.7	15.4	21.4	24.1	40.7	69.7	96.4	138.9
Na.	21	2.2	4.1	5.2	7.8	9.1	16.2	22.4	25.3	42.8	73.2	101.3	145.8
	27	2.8	5.2	6.6	10.0	11.7	20.8	28.9	32.6	55.0	94.1	130.2	187.5

	Weight in kilograms that a vacuum cup can hold at a given vacuum												
	um Cup odels	900762 900766	900752 900767	900763	900764	900753 900768	900754 900769	900765	900755 900770	900756 900757 900758 900771	900759	900760	900761
	of cup :m²	3	5	6	10	11	20	28	32	54	92	127	182
	17	0.2	0.4	0.6	0.8	1.0	1.7	2.4	2.7	4.6	7.9	10.9	15.7
кРа	34	0.5	0.9	1.1	1.7	2.0	3.5	4.8	5.5	9.2	15.8	21.9	31.5
E	51	0.7	1.3	1.7	2.5	3.0	5.2	7.3	8.2	13.9	23.7	32.8	47.2
3	68	0.9	1.7	2.2	3.4	3.9	7.0	9.7	10.9	18.5	31.6	43.7	63.0
Vaci	71	1.0	1.8	2.3	3.5	4.1	7.3	10.2	11.5	19.4	33.2	45.9	66.1
	91	1.3	2.4	3.0	4.5	5.3	9.4	13.1	14.8	25.0	42.7	59.1	85.0

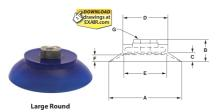
#### **Vacuum Cup Dimensions**

EXAIR vacuum cups are vinyl. They are ideal for general purpose applications and provide excellent resistance to wear. The Durometer rating (used to indicate the flexibility and stiffness of the cup) is A50. Temperature range is 32° to 125°F (0° to 52°C).



Small Round





Mode	ı		Α	В	c	D	E	F	G	Cleats
9007	i i	n	3.25	1.15	0.50	2.23	1.87	0.37	3/8	Yes
9007	m	m	83	29	13	57	47	9	FNPT	res
0007	i	n	3.25	1.15	0.50	2.23	1.87	0.37	1/4	
9007	m	m	83	29	13	57	47	9	FNPT	Yes
0007	i i	n	4.25	1.18	0.50	2.75	2.43	0.37	3/8	
9007	m	m	108	30	13	70	62	9	FNPT	Yes
90076	i	n	5.00	1.75	1.12	3.25	2.65	0.62	3/8	Yes
90076	m	m	127	44	28	83	67	16	FNPT	res
0007	i i	n	6.00	1.31	0.50	4.75	4.90	0.12	1/2	
90076	m	m	152	33	13	121	124	3	FNPT	Yes



				Vacuu	m Cups	- Oval				
Model		Α	В	c	D	E	F	G	Н	Cleats
900762	in	1.00	1.06	0.12	0.81	0.76	0.09	0.50	1/8	No
900762	mm	25	27	3	21	19	2	13	MNPT	INO
900763	in	2.00	1.06	0.12	1.81	1.76	0.09	0.50	1/8	No
900763	mm	51	27	3	46	45	2	13	MNPT	INO
900764	in	1.73	1.03	0.21	1.35	1.21	0.09	0.87	1/8	Yes
900764	mm	44	26	5	34	31	2	22	MNPT	res
900765	in	2.96	0.93	0.19	0.92	2.34	0.20	1.47	1/8	No
	mm	75	24	5	23	59	5	37	FNPT	INO



			Va	cuum	Cups -	Bellow	/S			
Model		Α	В	c	D	E	F	G	Н	Cleats
900766	in	0.73	1.43	0.75	0.67	0.45	0.79	3	1/4	No
900766	mm	19	36	19	17	11	20	3	FNPT	INO
000767	in	1.00	1.48	0.85	0.56	0.44	0.85	4	1/8	NI.
900767	mm	25	38	22	14	11	22	4	FNPT	No
900768	in	1.50	1.12	0.71	1.06	1.00	0.31	1	1/4 FNPT	Yes
900766	mm	38	28	18	27	25	8	'		162
900769	in	2.00	1.54	0.89	1.00	1.17	0.68	1	1/4	Yes
900769	mm	51	39	23	25	30	17	'	FNPT	162
000770	in	2.50	2.40	1.75	1.00	1.12	1.80	2	1/4	NI.
900770	mm	64	61	44	25	28	46	2	FNPT	No
900771	in	3.25	3.00	2.20	1.00	1.53	2.00	2	3/8	Ne
900//1	mm	83	76	56	25	39	51	2	FNPT	No

MNPT = NPT Male FNPT = NPT Female







#### **Increased Energy And Vacuum Efficiency**

Energy and vacuum efficiency are not limited to the Adjustable E-Vac vacuum generators. All E-Vac styles and models can offer significant improvements when looking to reduce the amount of compressed air used for a specific vacuum application. Once the appropriate amount of vacuum and flow for the application are determined, it is important to select the appropriate model that will deliver the best performance while using the least amount of compressed air that it takes to do the job.

Many companies have a centralized vacuum system where the vacuum is generated at a location that is far away from the point of use. The long runs of piping through the plant produce line loss and it is often difficult to obtain that perfect balance of vacuum and flow required for the application. The compact In-line E-Vac vacuum generators eliminate this problem since they can be mounted at the point where the vacuum source is needed. EXAIR's Application Engineers can help you to select the E-Vac vacuum generator and vacuum cups that provide the right amount of lifting capability while minimizing the amount of compressed air usage.

#### **Other Applications For E-Vac**

E-Vacs are used in many other "non-lifting" applications. They are commonly used for vessel evacuation, clamping, chucking, and other work holding applications. Many types of automated equipment use vacuum to evacuate, grip, hold, align and insert parts. These vacuums can be used for surface mounting, vacuum packaging, bag opening, label placement, carton forming and container evacuation.

Another popular application is using the E-Vac for liquid sampling. This process can easily be accomplished using an E-Vac vacuum generator attached to a liquid holding tube. When the tube is dipped into a vat, tank or container, the compressed air is turned on so it draws a specific volume of liquid up into the tube. When the compressed air is turned off, the liquid flows from the tube and can be dispensed into a container or machine to be analyzed.

#### **Accessories Needed To Build Your Vacuum System**

EXAIR offers a variety of mufflers, tubing, check valves, and fittings shown on page 140 that make it easy to build a vacuum system best suited to your vacuum application.

When using E-Vac vacuum generators, it is important to use a source of clean, dry compressed air that will keep them operating at their peak performance. Automatic drain filter separators to keep the compressed air free of contaminants and moisture can be found on page 201. Oil removal filters that remove oil particulates that are common to many compressed air systems are also shown. Pressure regulators, shutoff valves, compressed air hose, and solenoid valves (to electrically turn the compressed air on and off) can be found on pages 202 through 205.

#### Mufflers

Optional silencing mufflers are available that permit maximum exhaust of the E-Vac unit so cycle speed is not reduced. The Standard Muffler (for use with In-Line E-Vacs only) has a closed end and is suitable for applications that are free of dust and debris. The Straight Through Muffler is recommended where particulates are present since it will not accumulate debris that can erode performance. Straight Through Mufflers offer the best sound level reduction (up to 26 dBA). Sound levels are shown on pages 132, 133 and 136.

#### · Fittings and Tubing

The vacuum port of the E-Vac has an NPT thread (a vacuum cup can be threaded directly into it). For vacuum cups that are remotely located, push-in connector fittings (most have global threads for use with NPT and BSP), or hose barb barb fittings can be installed on the E-Vac and the vacuum cup. Polyurethane vacuum tubing is available (10', 20', 30', 40' and 50' lengths) to connect them. For best performance, the length of the tubing should be minimized to achieve the best attach and release times.

#### Check Valve

A vacuum check valve is available to hold the vacuum in case of compressed air loss. E-Vac vacuum generators that are used without a check valve will release the load if there is a significant drop in compressed air pressure or the supply of compressed air is lost.



# Mufflers Standard



Model	Description	Thread				
900800	Standard Muffler	1/4 MNPT				
900801	Standard Muffler	3/8 MNPT				
900802	Standard Muffler	1/2 MNPT				
Straight '	Through					
Model	Description	Thread				
890001	Straight Through	1/4 MNPS				
890002	Straight Through	3/8 MNPS				
890003	Straight Through	1/2 MNPS				
890004	Straight Through	3/4 MNPS				
890005	Straight Through	1 MNPS				



	Check valves	
Model	Description	Thread
900804	Check Valve	1/4 FNPT
900805	Check Valve	3/8 FNPT
900806	Check Valve	1/2 FNPT

E-Vac Accessories





Push-In Con	nector				
Model	Description				
900773	1/4 Tube x 1/8 FNPT				
900774	1/4 Tube x 1/8 Male Global Thread				
900775	1/4 Tube x 1/4 Male Global Thread				
900776	1/4 Tube x 3/8 Male Global Thread				
900777	3/8 Tube x 1/8 Male Global Thread				
900778	3/8 Tube x 1/4 Male Global Thread				
900779	3/8 Tube x 3/8 Male Global Thread				
900780	3/8 Tube x 1/2 Male Global Thread				
Push-In Swiv	Push-In Swivel Elbow Connector				

Description

1/4 Tube x 1/8 Male Global Thread

1/4 Tube x 1/4 Male Global Thread

1/4 Tube x 3/8 Male Global Thread

3/8 Tube x 1/8 Male Global Thread





Model

900781

900782

900783

900784



	900785	3/8 Tube x 1/4 Male Global Thread
	900786	3/8 Tube x 3/8 Male Global Thread
	900787	3/8 Tube x 1/2 Male Global Thread
	Push-In Swiv	rel Branch Tee Connector
	Model	Description
ı	900788	1/4 Tube x 1/8 Male Global Thread
	900789	1/4 Tube x 1/4 Male Global Thread
	900790	3/8 Tube x 1/4 Male Global Thread
	900791	3/8 Tube x 3/8 Male Global Thread

MNPT = NPT Male FNPT = NPT Female



	E-V	ac Accessories - continued						
	Push-In Bulkhead Connector							
4	Model	Description						
	900792	Female Union - 1/4 Tube x 1/4 Tube						
	900793	Female Union - 3/8 Tube x 3/8 Tube						
	900809	Female Union - 1/4 Tube x 1/4 NPT						
	900810	Female Union - 3/8 Tube x 1/4 NPT						



#### **Vacuum Tubing**

Tubing lengths are 10', 20', 30', 40', and 50'. Select the tubing model number (diameter) and indicate the length with a dash. Example: A Model 900795-20 is 1/4" tubing x 20' long.

-			
		V	
1	_	70	k.
64		W	7

Model	Description
900795-	1/4" O.D. Polyurethane Tubing
900796-	3/8" O.D. Polyurethane Tubing



wounting clip		
Model	Description	
900798	Mounting Clip with Strap	
Hose Barbs		
Maralal	Diti	

Model	Description
900969	1/4 MNPT x 1/4 Hose Barb
900970	1/4 MNPT x 3/8 Hose Barb
900971	1/4 MNPT x 1/2 Hose Barb
900972	1/2 MNPT x 1/4 Hose Barb
900973	1/2 MNPT x 3/8 Hose Barb
900974	1/2 MNPT x 1/2 Hose Barb
900975	1/2 MNPT x 3/4 Hose Barb
900976	3/4 MNPT x 3/8 Hose Barb
900977	3/4 MNPT x 1/2 Hose Barb
900978	3/4 MNPT x 3/4 Hose Barb
900979	3/4 MNPT x 1 Hose Barb
900980	1 MNPT x 3/4 Hose Barb





900981

Hose lengths are 10', 20', 30', 40', and 50'. Select the hose model number (diameter) and indicate the length with a dash. Example: A Model 900796-20 is 1/4" hose x 20' long.

1 MNPT x 1 Hose Barb

Model	Description
901845-	1/4" I.D. Hose
900689-	3/8" I.D. Hose
900690-	1/2" I.D. Hose
900063-	3/4" I.D. Hose
900064-	1" I.D. Hose



Vacuum Gauge				
Model	Description	Thread		
900811	Vacuum Gauge (-30" Hg/-1 BAR/-100 kPa-0)	1/8 MNPT		

MNPT = NPT Male FNPT = NPT Female











# **EXAIR** Standards Compliance

As the leader in standards compliance, EXAIR's products come with more than engineered performance, peak efficiency, the best technical knowledge and unmatched customer service....

EXAIR is dedicated to providing products that have been manufactured to meet the strict requirements of the following standards. These standards provide confidence that you are receiving reliable, high quality products which will perform as stated within the performance charts provided.

Our products meet or exceed the strict safety standards of OSHA and the European Union to ensure the safety of your personnel. Many of these standards will allow your products a smoother transaction when selling your products into international markets.

#### OSHA and CE Compliance.



EXAIR compressed air products comply with OSHA's Safety Requirements (29 CFR 1910.242(b)), the EU General Product Safety Directive (2001/95/EC) and meet the noise limitation requirements (29 CFR-1910.95(a)), of the EU Machinery Directive (2006/42/EC). EXAIR's Electronic Flow Control and Electronic Temperature Control meet the low voltage standards of the EU Low Voltage Directive (2006/95/EC). Some EXAIR products display the CE mark where there are applicable directives. All sound level measurements are taken at 3 feet from product.



Electrical portions of EXAIR's Static Eliminators, EFC, ETC, Digital Flowmeter solenoid valves, and thermostats comply with the RoHS (Restriction of Hazardous Substances) Directive 2011/65/EU, including the amendment outlined in the European Commission decision L 214/65.

#### Conflict Mineral Free:



Look for this symbol to designate conflict mineral free products throughout our catalog. EXAIR supports Section 1502 of the Dodd-Frank Wall Street Reform and Consumer Protection Act. We are committed to compliance with the conflict minerals rule in order to curb the illicit trade of tin, tantalum, tungsten and gold in the DRC region. EXAIR is using the CMRT 4.20 template to document our supply chain and commitment to conflict free products.



Per Regulation (EC) No 1907/2006 Title I, Article 3, paragraph 3, the European Union has recently enacted legislation to register chemicals and substances imported into the EU to ensure a high level of protection of human health and the environment.

Per Title II, Article 7, paragraph 1, articles (products) must be registered when a substance is intended to be released under normal or reasonably foreseeable conditions of use and it is present in those articles in quantities totaling over 1 metric ton per producer or importer per year. Registration of EXAIR products is not required since they do not contain substances that are intentionally released.

